

The "Omics"

- "Genomics" DNA sequence analysis
- "Transcriptomics" DNA expression analysis
- "Proteomics" Protein (structure) prediction / analysis
- "Interactomics" Protein Protein, DNA Protein interaction
- "Metabolomics" Metabolism modeling



What is it used for

- Optimizing yield
- Predicting organisms behaviour
- Medical diagnostics
 - Personal medicine
- Drug discovery





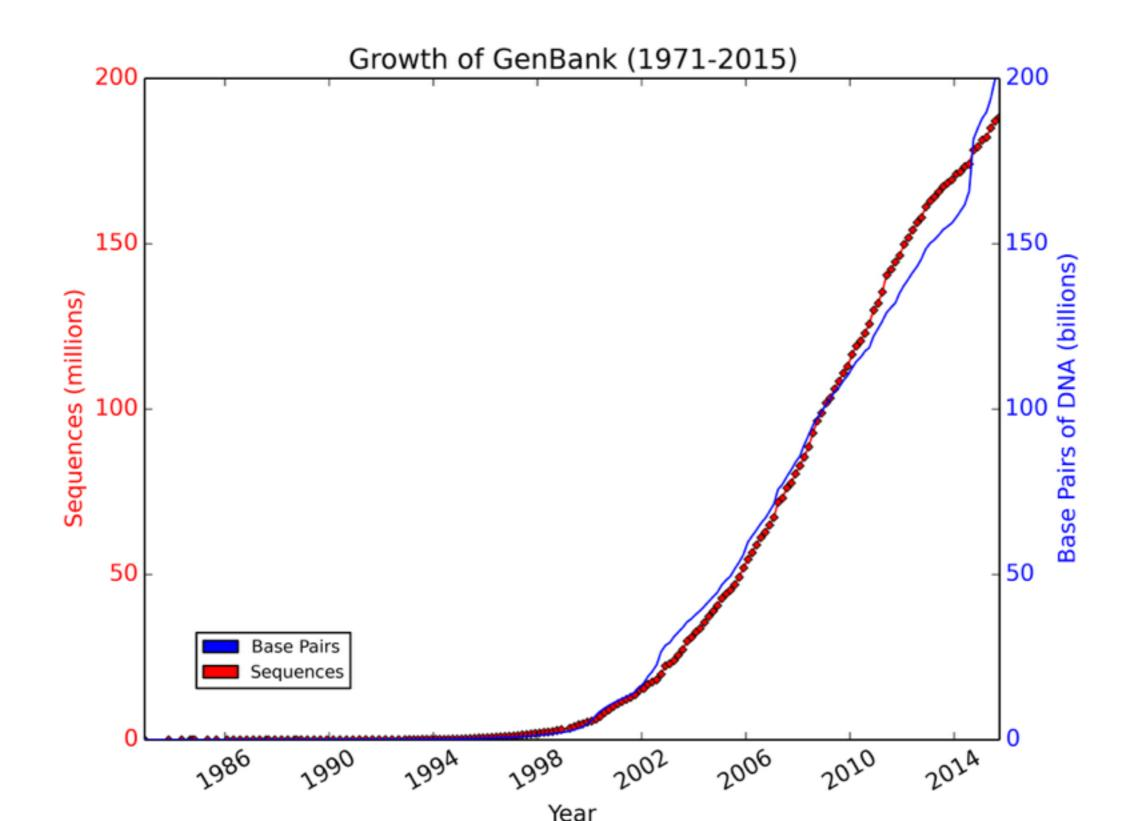
Genomics

- Functional genomics
- Metagenomics
- Personal Genomics
- Epigenomics





DNA database GenBank



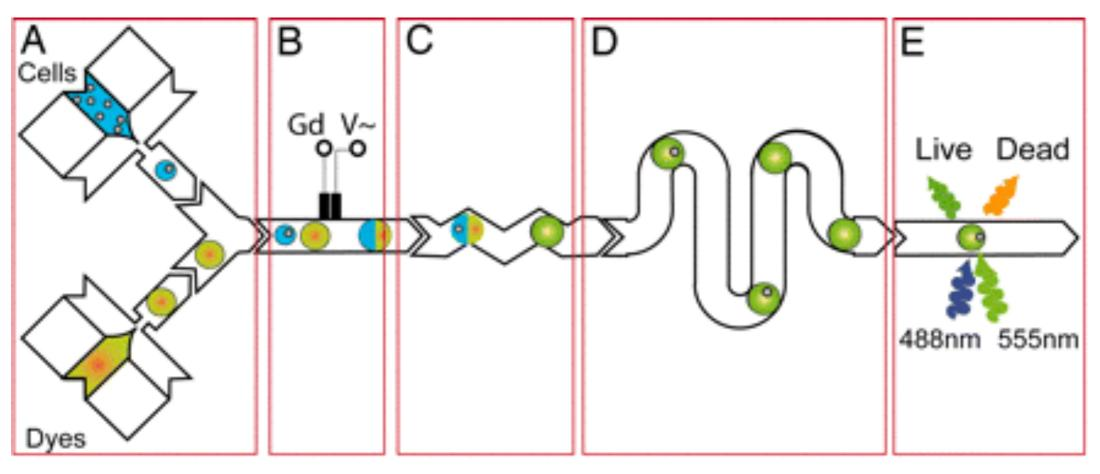


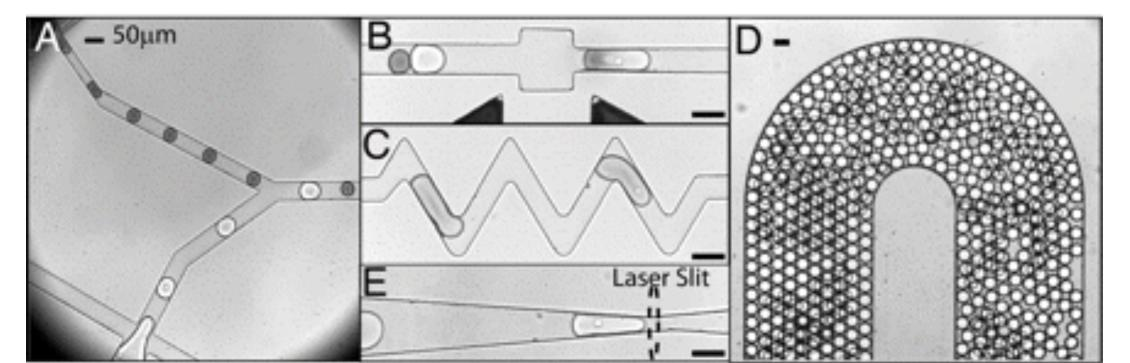
- "High Throughput Research"
 - Robotics
 - Databases
 - Visualisation
- Public tools
- Open data



High Throughput Screening

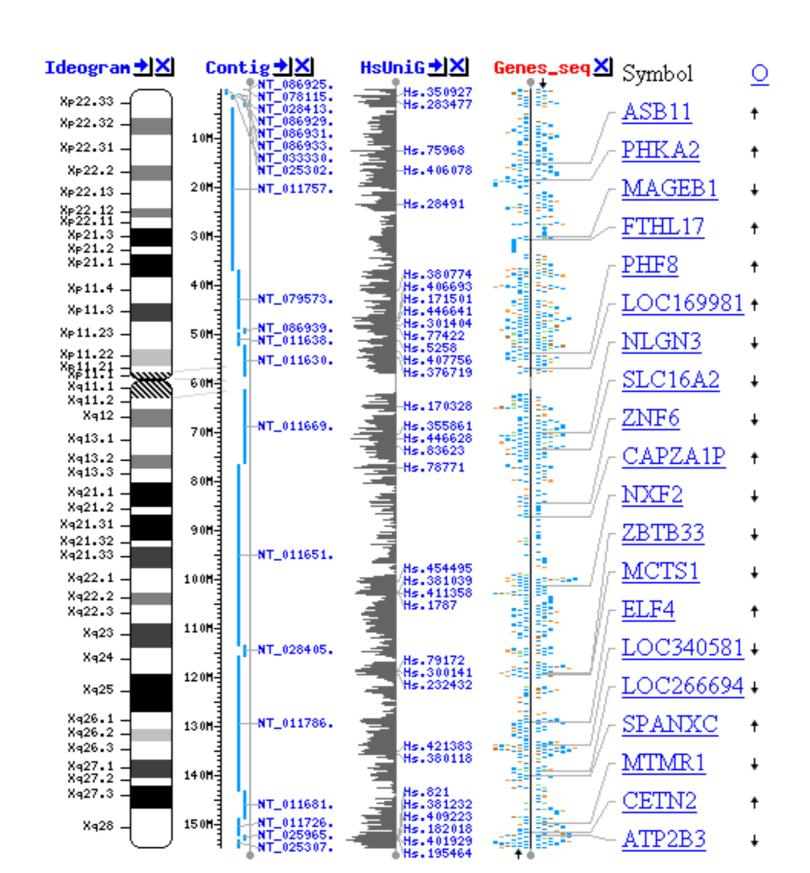
Eric Brouzes et al. PNAS 2009;106:14195-14200







Gene annotations





BLAST: Basic Local Alignment Search Tool http://blast.ncbi.nlm.nih.gov/Blast.cgi

2	BLAST® Basic Local Alignment Search Tool						
د ٔ	Home	Recent Results	Saved Strategies	Help			
► NC	BI/ BLAST/ I	blastn suite				Standard Nucleotide BLAST	
DIE	stn blastp	blastx tblastn	tblastx		DI ACTN	annah municalida datahanan unian a musicalida musa masa	
	Enter Query Sequence BLASTN programs search nucleotide databases using a nucleotide query. more						
E	Enter accession number(s), gi(s), or FASTA sequence(s) Clear				Clear	Query subrange 🕢	
						From	
						То	
						10	
(Dr, upload fi	ile Choose	File no file selected	9			
J	lob Title	0500	,	•			
		Enter a descriptive title for your BLAST search					
☐ Align two or more sequences ⊌							
Choose Search Set							
r	Database						
			Nucleotide collection (nr/nt)				
	Organism Optional						
			Enter organism name or idcompletions will be suggested Exclude Enter organism common name, bloomini, or tax id. Only 20 top taxs will be shown (1)				
	Enter organism common name, binomial, or tax id. Only 20 top taxa will be s					1 ⊌	
Exclude							
	Intrez Quer					database	
0	Optional Enter an Entrez query to limit search						
Program Selection							
Optimize for							
			More dissimilar sequences (discontiguous megablast)				
		Somewhat similar sequences (blastn)					
	Choose a BLAST algorithm 😡						
BLAST Search database Nucleotide collection (nr/nt) using Megablast (Optimize for highly similar sequences)						ize for highly similar sequences)	
-	DLASI		results in a new window		and an agreement (Optimi	action inging onliner ocqueriossy	

Sequence Alignment

```
14 SIKLWPPSQTTRLLLVERMANNLST..PSIFTRK..YGSLSKEEARENAKQIEEVACSTANQ.....HYEKEPDGDGGSAVQLYAKECS
13 SIKLWPPSESTRIMLVDRMTNNLST..ESIFSRK..YRLLGKQEAHENAKTIEELCFALADE.....HFREEPDGDGSSAVQLYAKETSKMMLEVLK
                                                                                                                       100
23 VFKL<mark>WPPSQGTREAV</mark>RQ<mark>KM</mark>ALKLSS..ACFESQS..<mark>F</mark>ARIELA<mark>DA</mark>QEH<mark>A</mark>RA<mark>IEEVAFGAA</mark>QE.....ADSGGDKT<mark>G</mark>SAVVMVYAKHA<mark>SKLMLE</mark>TLR
                                                                                                                       109
                                                                                                                        100
44 SLSIWPPSQRTRDAVVRRLVQTLVA..PSILSQR..YGAVPEAEAGRAAAAVEAEAYAAVTES.SSAAAAPASVEDGIEVLQAY
                                                                                                                        139
   SFSIWPPTQRTRDAIISRLIETLST...TSVLSKR...YGTIPKEEASEASRRIEEEAFSGAST......VASSEKDGLEVL
                                                                                                                        141
                                                                                                                        100
                                                                                                                        142
25 NYSIWPPKORTROAVKNRLIETLST..PSVLTKR..YGTMSADEASAAAIQIEDEAFSVANA......SSSTSNDNVTIL
                                                                                                                        110
   SFKIWPPTQRTREAVVRRLVETLTS..QSVLSKR..YGVIPEEDATSAARI<mark>IEEEAF</mark>SVASV.ASAASTGGRPED<mark>E</mark>WIEVLHIYSQEIXQRVVESAK
   SFSIWPPTQRTRDAVINRLIESLST..PSILSKR..YGTLPQDEASETARLIEEEAFAAAGS.....TASDAD<mark>DG</mark>IEILQVYSKEISKRMIDTVK
                                                                                                                        110
   SVKMWPPSKSTRLMLVERMTKNITT..PSIFSRK..YGLLSVEEAEQDAKRIEDLAFATANK.....HFQNEPDGDGTSAVHVYAKESSKLMLDVIK
                                                                                                                        101
13 SIKLWPPSLPTRKALIERITNNFSS..KTIFTEK..YGSLTKDQATENAKR<mark>IED</mark>IAFSTANQ.....QFEREPDG<mark>DG</mark>GSAVQLYAKEC<mark>S</mark>KLIL
                                                                                                                        100
48 SLSIWPPTORTRDAVITELIETLSS...PSVLSKR...YGTISHDEAESAARRIEDEAFGVANT......ATSAEDDGLEILOLYSKEISRRMLDTVK
```

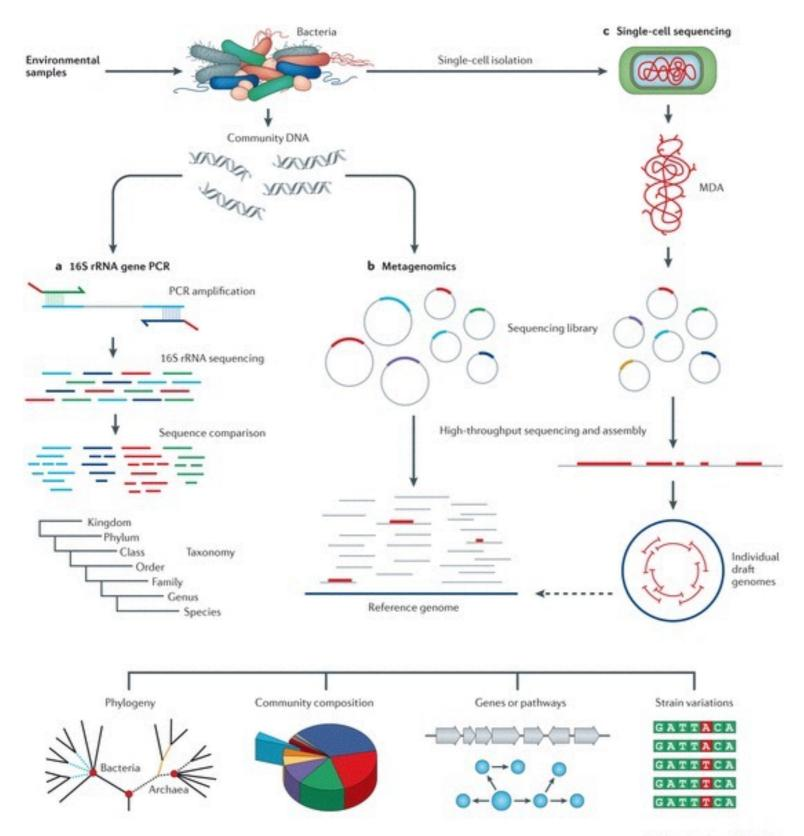


Scoring Matrix BLOSUM

```
Ala
Arg
       - 1
              5
Asn
       - 2
                    б
Asp
       - 2
             - 2
Cys
        0
             - 3
Gln
       - 1
Glu
       - 1
                                           5
Gly
             - 2
                                    - 2
        0
His
       - 2
lle
                                    - 3
                         - 3
                                          - 3
Leu
                                    - 2
Lys
Met
Phe
       - 2
                   - 3
                         - 3
                               - 2
                                          - 3
                                                                     - 3
                                                                                   б
Pro
                               - 3
Ser
Thr
                                                                                 - 2
                                                                                                   5
Trp
       - 3
                                    - 2
                                                - 2
                               - 2
                                          - 3
                                                               - 2
                                                                     - 3
                                                                                                  - 2
             - 3
                   - 4
Tyr
                                                - 3
                                                                     - 2
       - 2
             - 2
                   - 2
                               - 2
                                          - 2
                         - 3
Val
                                     - 2
      Ala Arg Asn Asp Cys Gln Glu Gly His Ile Leu Lys Met Phe Pro Ser Thr Trp Tyr Val
```




Environmental DNA analysis





Bio Informatics for the public

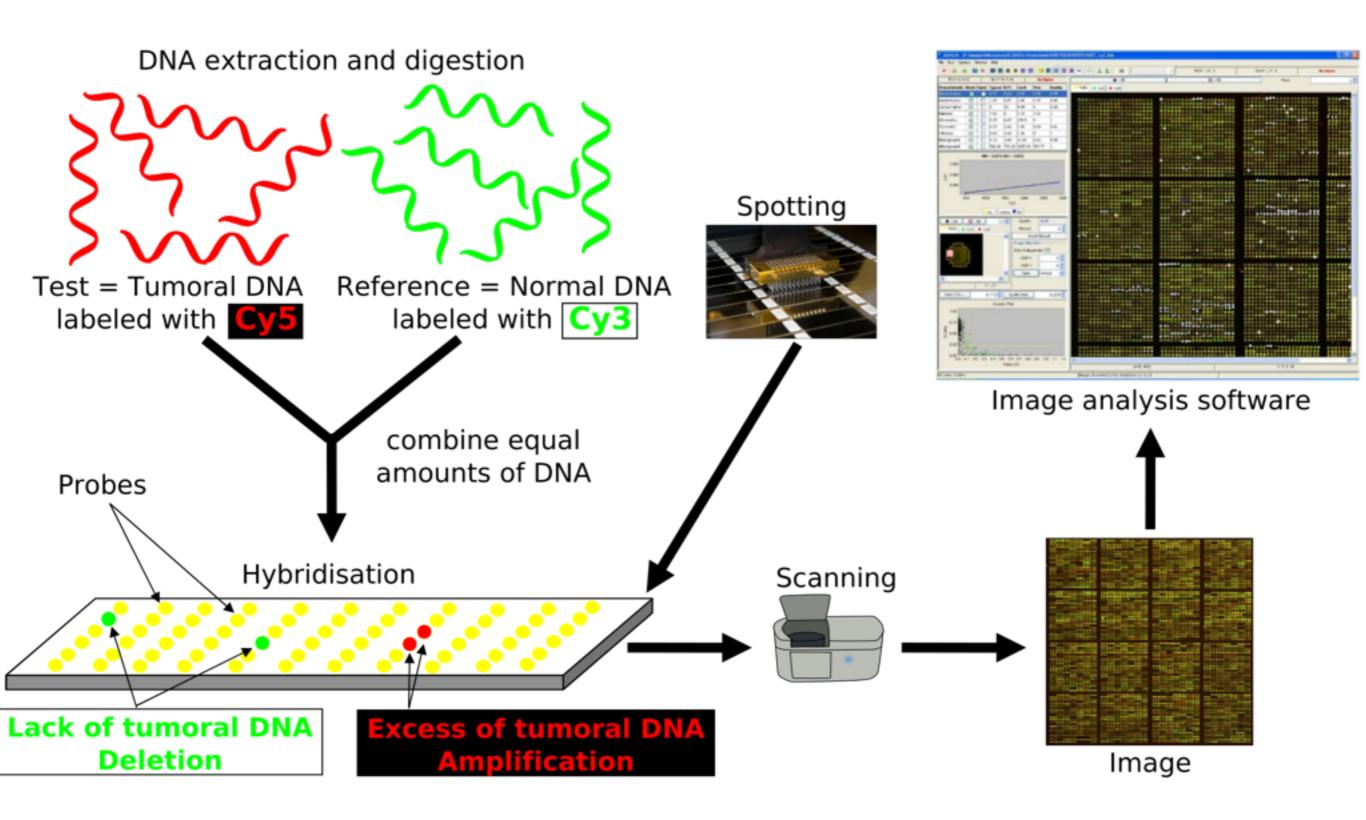


What your DNA says about you.

Find out how your genetics relate to things like abnormal blood clotting, cystic fibrosis or response to certain medications. You can also see if your body metabolises caffeine quickly or if you're likely lactose intolerant. We believe the more you know about



DNA Microarray Expression Analysis

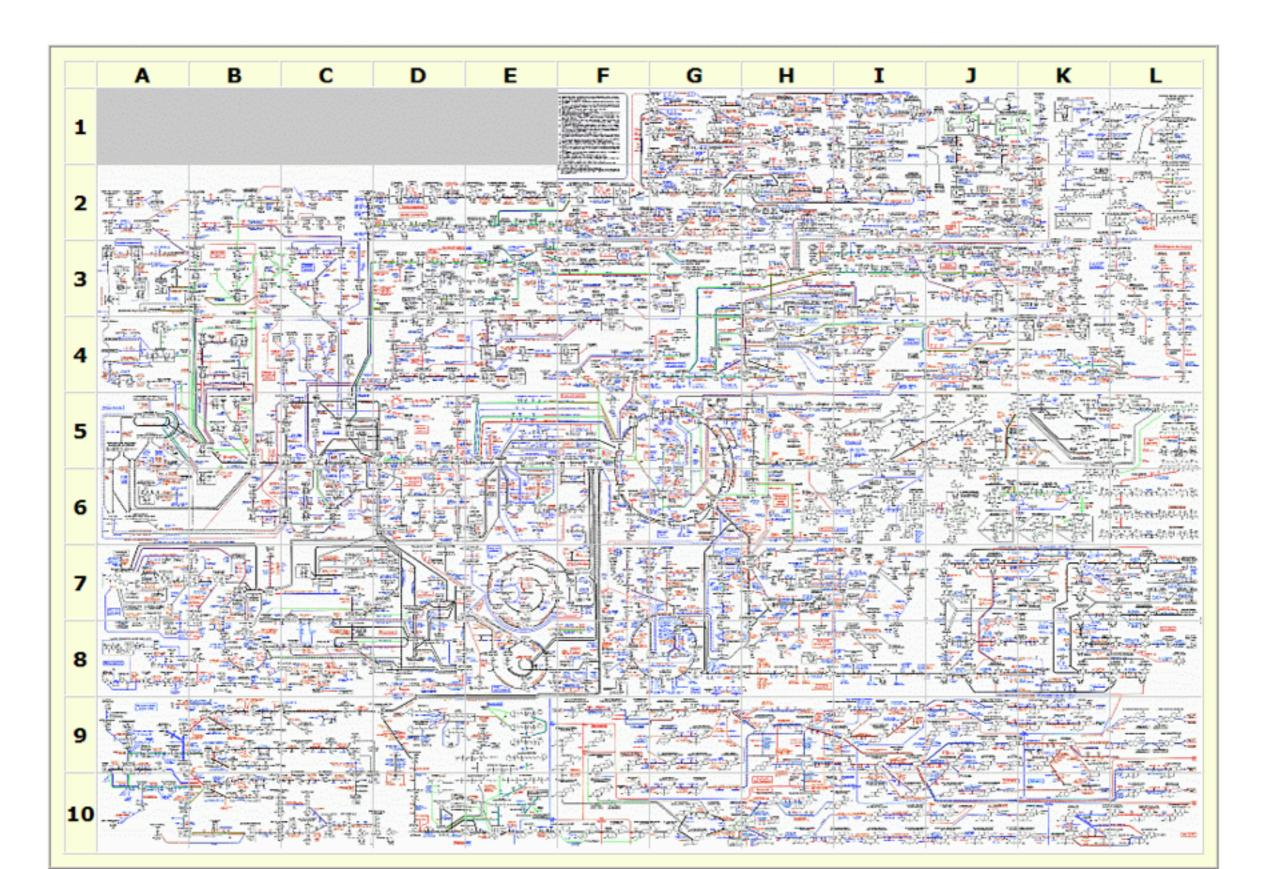




Proteins

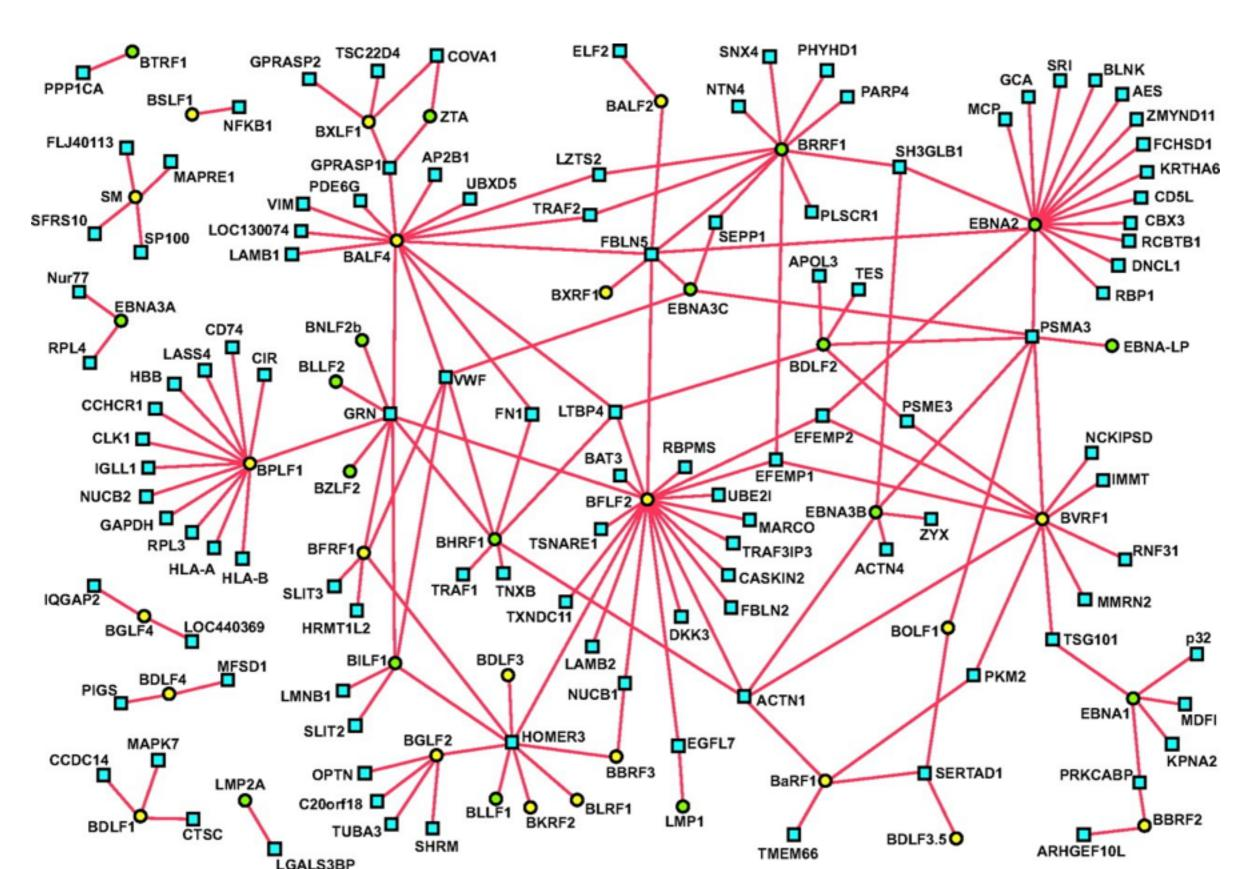


Biochemical Pathways of the Cell



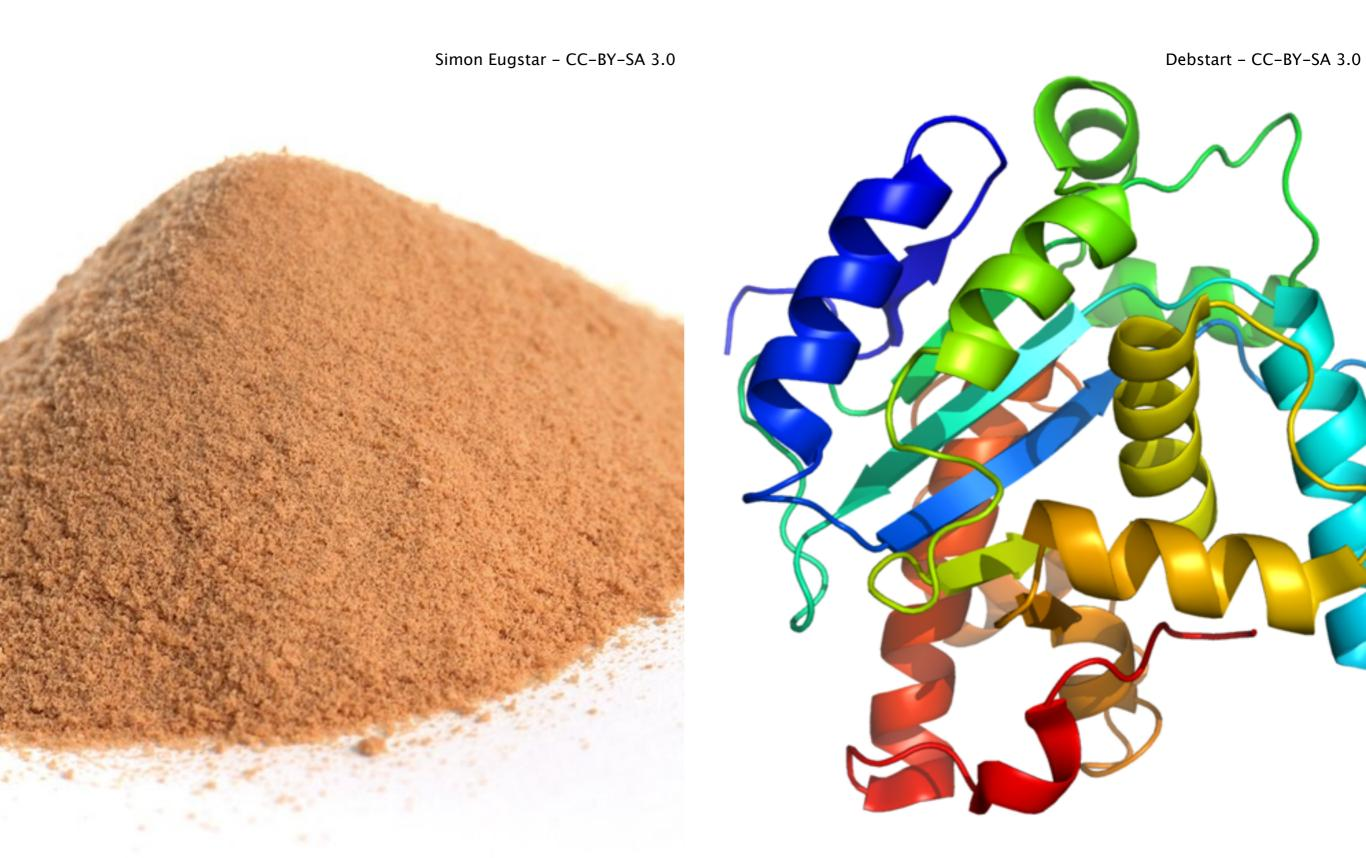


Protein interaction mapping: MS





What is this?



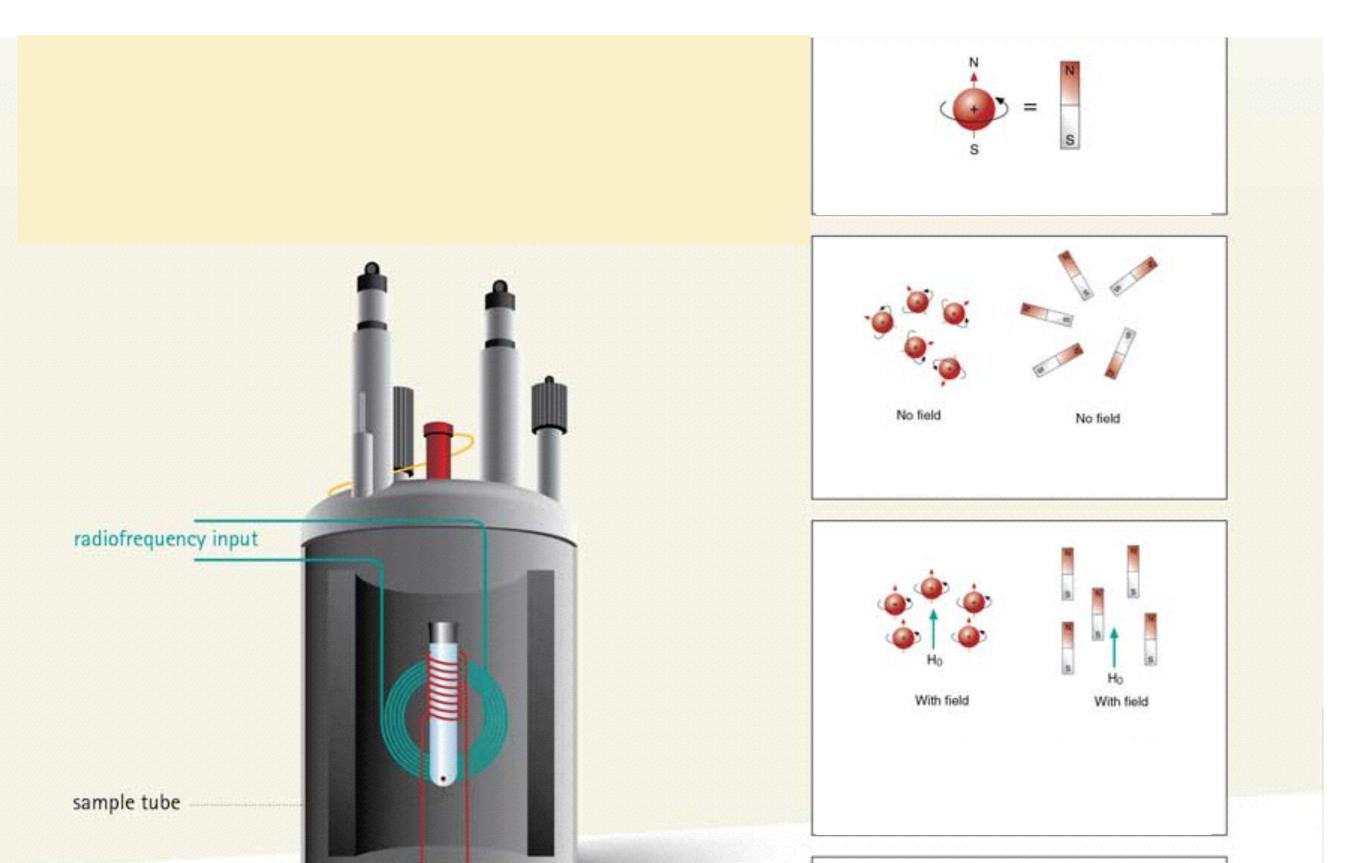


NMR Machines



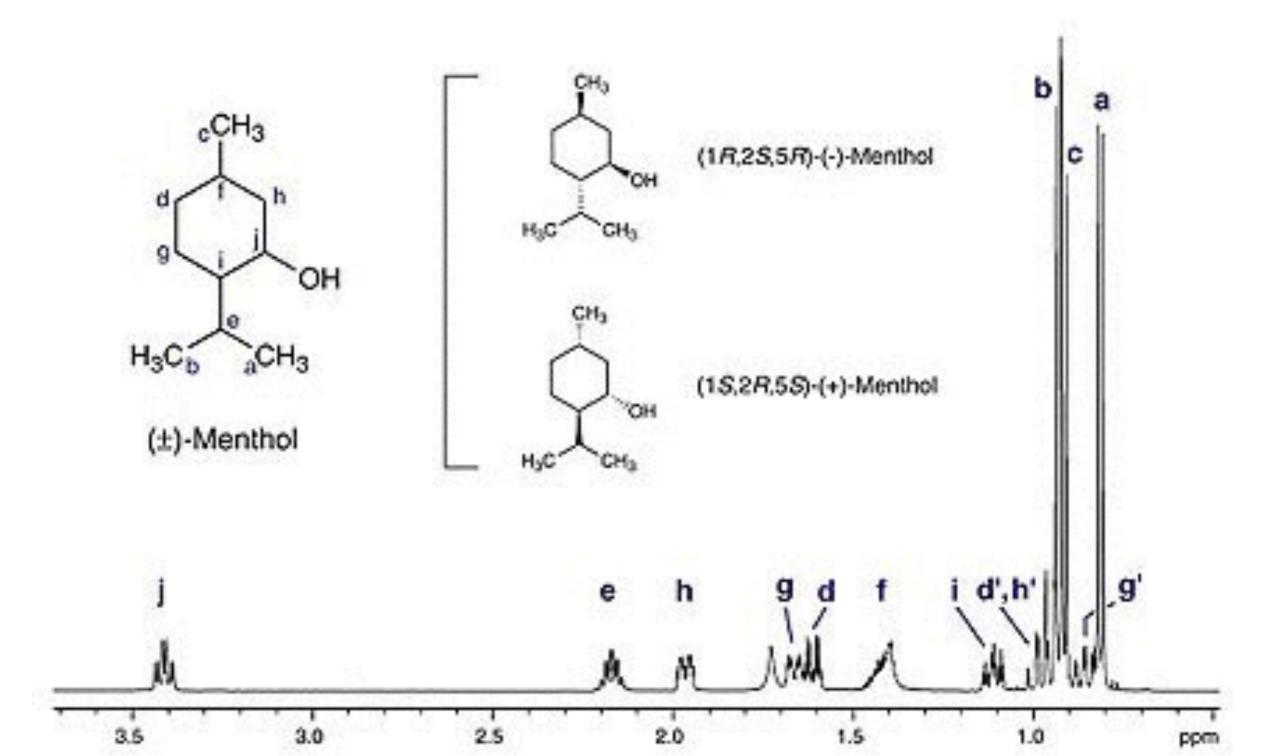


NMR principles




NMR Spectrum

1D PROTON SPECTRUM







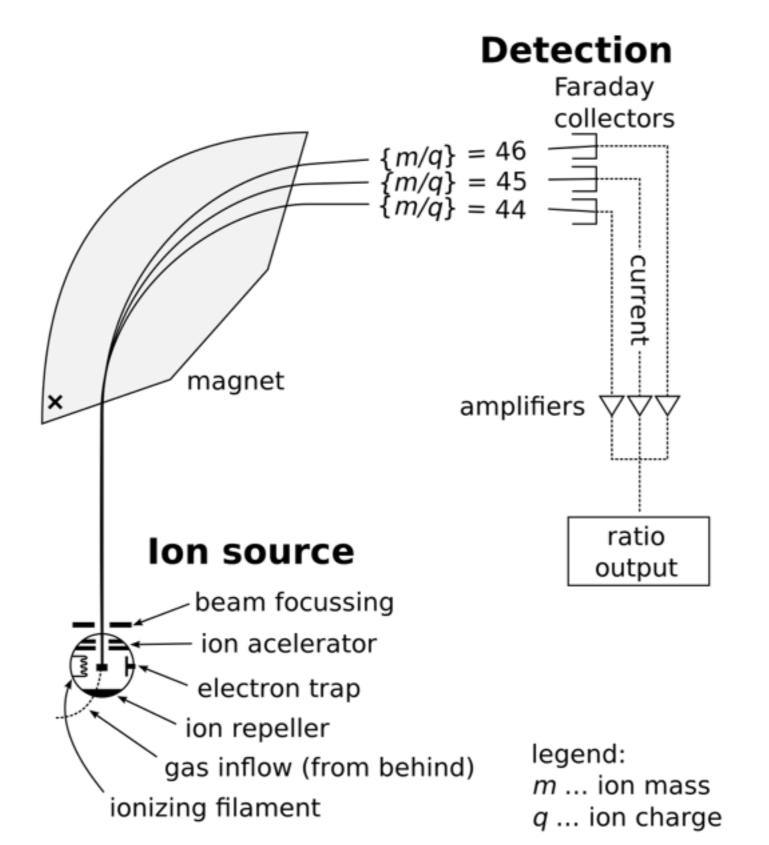


Mass Spectrometer



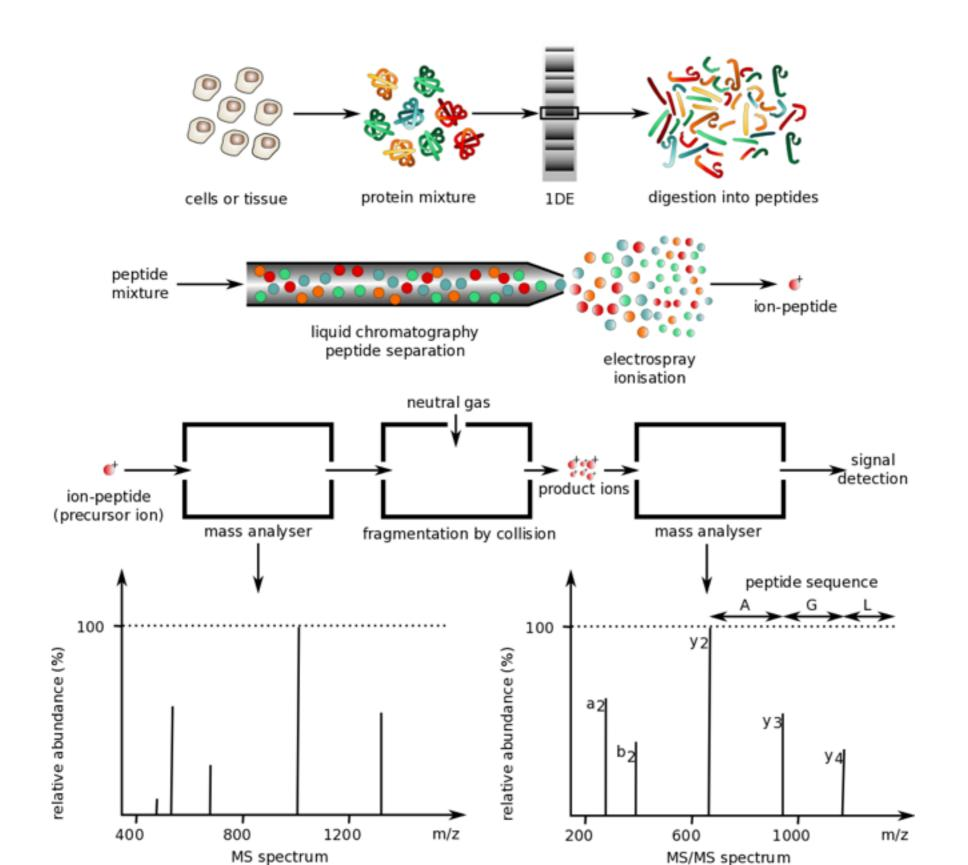


Simple Mass Spectrometry



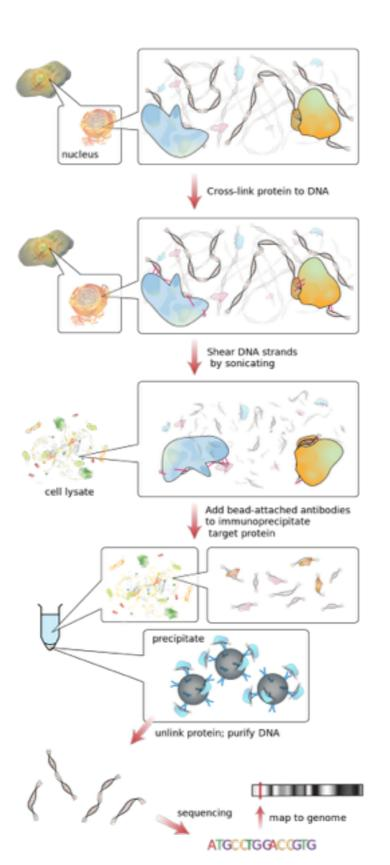


Mass Spectrometry



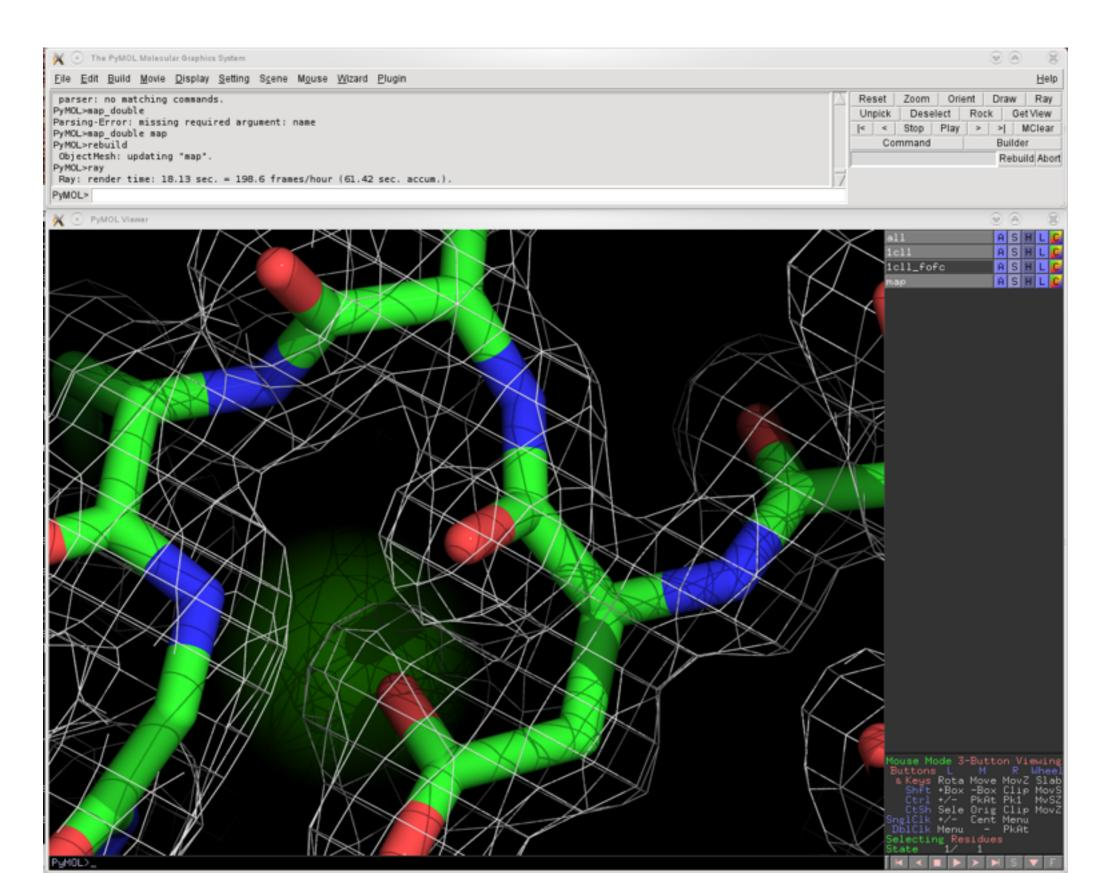


Chromatin ImmunoPrecipation ChIP





Visualisation PyMol





- Ethical
 - Who owns bio data?
 - Who decides what to use data for?
 - Is de-personalized bio information possible?
- Legal
 - Genetic discrimination
- Imagine:
 - You are immune to Ebola. Are you entitled to royalties on the vaccine derived from your blood?

